

# MONTHLY INVESTMENT REPORT (unaudited) March 31, 2014



HARRIS COUNTY DEPARTMENT OF EDUCATION (HCDE)

and

HCDE PUBLIC FACILITY CORPORATION (PFC)



### MONTHLY INVESTMENT REPORT (unaudited) PURPOSE OF REPORT

- State compliance with state law, HCDE policy and investment strategy.
   Texas Government Code, Section 2256, <u>Public Funds Investment Act</u>; and HCDE CDA (LEGAL) and CDA (LOCAL), <u>Other Revenues: Investments</u>
- Describe investment position at report date.
   HCDE Portfolio by Investment Type
   PFC Portfolio by Investment Type
- State account or fund for each investment asset.
   HCDE Investment Earnings Reports
   PFC Investment Earnings Reports
- State book and market value for each investment asset at beginning and end of the period [quarter].
   HCDE Inventory Report
   PFC Inventory Report
- Present a summary statement for each pooled fund group, including beginning market value; additions and changes to market value during the period [quarter]; and ending market value.

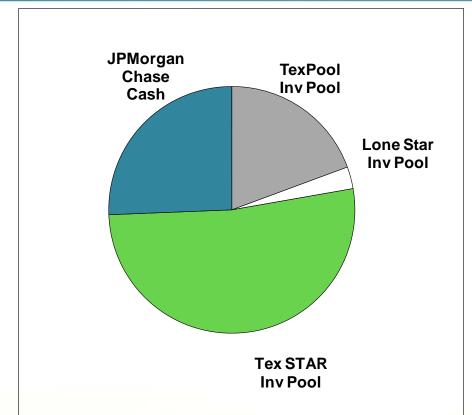
HCDE Inventory Report PFC Inventory Report

### MONTHLY INVESTMENT REPORT (unaudited) INVESTMENTS BY FUND BY TYPE AT March 31, 2014



INVESTMENT TYPE	(a) GENERAL FUND	(b) RETIREMENT LEAVE FUND	(c) AGENCY FUNDS	(d) TOTAL HCDE (a) + (b) + (c)	(e) PUBLIC FACILITY CORP	(f) TOTAL FUNDS (d) + ( e)
Lone Star Investment Pool	502,076	-	-	502,076	O	502,076
TexPool Investment Pool	2,528,408	866,101	-	3,394,509	0	3,394,509
TexSTAR Investment Pool	26,004,709	-	-	26,004,709	0	26,004,709
Bank-Cash	3,863,145	-	31,176	3,894,321	1,021,734	4,916,055
Totals:	32,898,339	866,101	31,176	33,795,616	1,021,734	34,817,350

# MONTHLY INVESTMENT REPORT (unaudited) HCDE Portfolio by Investment Type at March 31, 2014 \$33,795,616

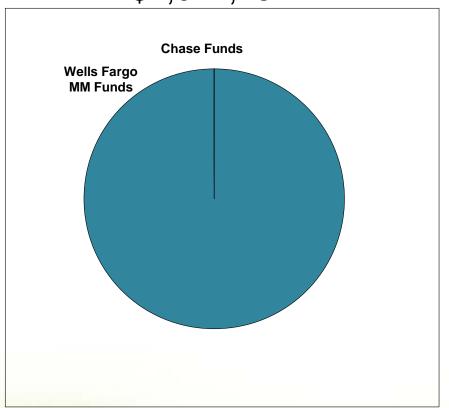


HCDE					
INVESTMENT TYPE	AMT INVESTED	% OF TOTAL			
Bank Money Market Fund Sweep	\$3,894,321	12%			
Investment Pools	\$ 29,901,295	88%			



## MONTHLY INVESTMENT REPORT (unaudited) HCDE Portfolio by Investment Type at March 31, 2014

\$1,021,734



HCDE PFC					
INVESTMENT TYPE	AMT INVESTED	% OF TOTAL			
Bank Money Market Fund Sweep	\$1,021,734	100%			



## MONTHLY INVESTMENT REPORT (unaudited) Investment Portfolio Comparison

March 31, 2013 vs. March 31, 2014

	2013	2014	\$ CHANGE FROM A YEAR AGO *	% CHANGE FROM A YEAR AGO
HCDE:				
Lone Star Inv. Pool	501,800	502,076	276	0%
TexSTAR Inv. Pool	22,842,467	26,004,709	3,162,242	14%
TexPool Inv. Pool	3,392,855	3,394,509	1,655	0%
Bank – Sweep & Checking	\$3,748,270	3,894,321	146,052	4%
Totals:	30,485,392	\$33,795,616	\$3,310,224	11%
HCDE PUBLIC FACILITY CORPORATION:	1,048,594	1,021,734	(26,860)	-1%
Totals:	\$31,533,986	\$34,817,350	\$3,283,363	10%

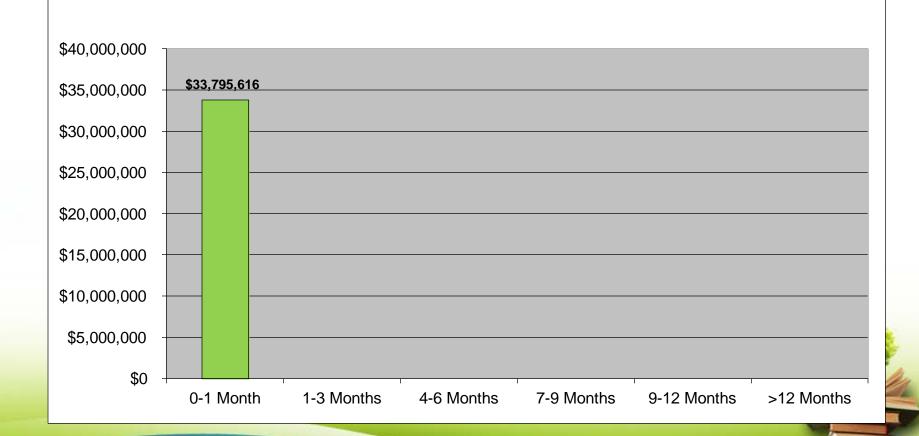
<sup>\*</sup> Note: This column is the comparison of the portfolio from one year ago to this year. The change represents the net additions, deletions, or withdrawals for the period.



#### **MONTHLY INVESTMENT REPORT (unaudited)**

#### HARRIS COUNTY DEPARTMENT OF EDUCATION

General Fund Portfolio by Maturity Dates \$33,795,616 As of March 31, 2014



## MONTHLY INVESTMENT REPORT (unaudited) Investment Portfolio at March 31, 2014

HCDE: Book Value	\$33,795,616
■ Market Value	\$33,795,616
Unrealized Gain/(Loss) *	(\$0)
Fiscal Year-to-Date Earnings, HCDE Funds:	\$4,585
HCDE PFC: Book Value	\$1,021,734
■ Market Value	\$1,021,734
Unrealized Gain/(Loss) *	(\$0)
<ul> <li>Fiscal Year-to-Date Earnings, HCDE PFC Funds:</li> </ul>	\$10

\* The loss will not be realized if HCDE holds investments until maturity.

### MONTHLY INVESTMENT REPORT (unaudited) Summary Report at March 31, 2014

Beginning Book Value	\$34,934,729
Beginning Market Value	\$34,934,729
Beginning Weighted Average to Maturity	1 Day
iviaturity	l Day
Ending Book Value	\$33,795,616
Ending Market Value	\$33,795,616
Earnings for Period	\$1,015
Change in Book Value	(\$1,139,113)
Change in Market Value	(\$1,139,113)
Ending Weighted Average to Maturity	1 Day
Period Average Yield	0.037%
Period Average Benchmark **	0.040%

# MONTHLY INVESTMENT REPORT (unaudited) Investment Interest Rates and Yields Earned FY2012-13 Compared to FY2013-14

	BANK %		INV PO	OLS %	U S AGE	NCIES %	COMM P	APER %
	FY13	FY14	FY13	FY14	FY13	FY14	FY13	FY14
SEP	.01	.10	.0917	.0406	-	-	-	-
OCT	.01	-	.1018	.0407	-	-	-	-
NOV	-	1	.0918	.0406	-	-	-	-
DEC	-	1	.1016	.0304	-	-	-	-
JAN	-	ı	.0810	.0304	-	-	-	-
FEB	ı	ı	.0810	.02803	-	-	-	-
MAR	-	-	.1012	.0304	-	-	-	-
APR	-	-	.1011	-	-	-	-	-
MAY	-	-	.0610	-	-	-	-	-
JUN	-	-	.0610	-	-	-	-	
JUL	-	-	.0510	-	-	-		The state of the s
AUG	-	-	.0410		-			

## Q & A

\*\*\*

I certify that the foregoing information is true and accurate to the best of my knowledge.

/s/ Jesus Amezcua, Assistant Superintendent

/s/ Rosa Maria Torres, Chief Accounting Officer

/s/ Teresa Coronado, Budget Analyst

/s/ John Weber, Accounting, Reporting and Compliance Officer



